**Digestible Bites of Cyber Security** Awareness – Security Bytes, a Case Study **Cheryl Seaman** Stephanie Erickson



# WHO ARE WE?



 Federal Team Lead for Policy, Awareness, and Training at NIH



 Training Developer/ Instructional Designer at NIH from Triumph Enterprises

### OUR TALK IS ABOUT. • Ancient Times of Awareness

• Dawn of New Security Bytes

- What's a Byte and How do you make one?
- Taste a Byte (of Online Identity Theft)

### • Trials and Tribulations

- Changes
- Lessons Learned



• How Can You Do It Too



### WHERE DID WE COME FROM? Security Bytes...

### WHERE DID WE

### COME

### SECURITY BYTES DIGESTIBLE BITES OF BYTES INFORMATION SECURITY AWARENESS

### Tips to Help You Practice Safe and Secure Online Shopping From

Home

With the holidays approaching, lots of shoppers will be enjoying the convenience and economy of Internet shopping from home.

Here are some useful tips to ensure that your experience is a safe one!

### Know who you are dealing with and what you are buying: Almost anyone can set up an online shopping website. Stick to companies you know and trust and make sure you are on the correct website. Don't click on a vendor link in an email that "looks" legitimate because it might take you to a malicious site that will download malicious software or steal financial information. If an offer looks too good to be true—it's probably a scam! Watch out for online coupon scams that ask for personal information— Never agree to reveal your personal information just to participate in a promotion.

### 🤌 Pay by credit or charge card because your online transaction will be protected by the Fair

**Credit Billing Act:** This law gives you the right to dispute charges and under certain circumstances withhold payment while your creditor is investigating your claim. If there is an unauthorized charge, you may only be liable for the first \$50. Check out the company's online shopping guarantee, warranty, return and/or purchase protection benefits. Review the terms of the purchase and keep a paper trail. Examine your credit card statements and be on the lookout for unauthorized charges.



- What do we have working against us?
- What do we have going for us?

## SE•CU•RI•TY BYTES

### [si-kyoo r-i-tee bahyts]

- Edutaining
- Timely
- Easy-to-understand
- Focus on one topic



### Protecting Yourself from Identity Theft Online

Understanding information security one bite at a time!

Identity theft happens when someone steals your personal information and uses it without your permission. It can damage your finances, credit history, and reputation – and it can take a lot of time and energy to resolve.

NIH National Institutes of Health

Watch our short, entertaining video on keeping your identity safe online. Click on the movie icon or follow this <u>link</u>.



### Prevention = Protection

0

SECURITY BYTES

- Be Alert to Impersonators –Don't give out personal information on the phone, through the mail or
  over the Internet unless you've initiated the contact or know who you're dealing with.
- Avoid Phishing Don't open files, click on links, or download programs sent by strangers. Doing so
  could expose your system to malware (short for "malicious software," includes viruses and spyware).
- Use Security Software Install <u>anti-virus/anti-spyware software</u>, and <u>firewalls</u> on your personal devices, and update these protections often. Install <u>security patches</u> when they are made available.
- Keep Passwords Private Use passwords/phrases with at least 10-12 characters, including upper/lowercase letters, numbers, and symbols. Don't re-use, share, or write down your passwords where others can see them. Refrain from using the "Remember Me" feature that saves your username or password, and always log off accounts when you're finished.
- Be Wise About Wi-Fi Public Wi-Fi hotspots may not be safe. Secure networks often require a
  password. If you use an <u>unsecured network</u>, others can see what you see and what you seed, and
  may use that to steal your information. Don't enter personal information online unless it is a secure
  site from log-in to log-out. "Https' at the beginning of the web address and a "lock" icon on the status
  bar of your intermet browser can indicate it is secure.
- Don't Overshare on Social Networking Sites An identity thief can find information that you post about your life, use it to answer challenge questions on your accounts, get access to your information, and change your passwords. Make your profiles private, and refrain from posting personal information on public sites.
- Pay Using Your Credit Card If you pay by credit or charge card online, your transaction will be protected by the Fair Credit Billing Act. Under this law, you can dispute charges under certain circumstances and temporarily withhold payment while the creditor investigates them. Avoid using emait to send any financial information unless it is encrypted.
- Secure Your Social Security Number (SSN) If someone asks you to share your SSN, ask why they need it, how it will be used/protected, what happens if you don't share the number, and if you can use a different kind of identification. The decision to share is yours.
- Safely Dispose of Personal Information Before disposing of a personal computer or mobile device, make sure to clear all the data off of it first (see the links for more instructions). <u>Shred</u> documents with any personal or financial information when you no tonger need them.
- Read Privacy Policies Yes, they can be long and complex, but they tell you how the site maintains, uses, and shares the personal information it collects.

or apartment.

Did you KNOW?

Parents and guardians don't expect a minor child to have a credit file and rarely request or review their child's credit report. A thief who stata a child's information could use it for years before the crime is discovered. The victim may only learn about it years later, when applying for a job, loan, only learn about it years later, when applying for a job, loan, and the state of the s

Read this article by the Federal Trade Commission to learn how to protect your child from identity theft.

Email: NIHInfoSec@mail.nih.gov

A thief could

your child's

information!

be usina

Question: What are clues that someone might have stolen my information?

### Answer: If any of these things happen to you, you may be a victim of identity theft.

- You see withdrawais from your bank account that you can't explain.
- You don't receive your bills or other mail.
- Merchants refuse your checks.
- Debt collectors call about debts that aren't yours.
  You find unfamiliar accounts or charges on your credit
- report.
- Medical providers bill you for services you didn't use.
   Your health plan rejects your legitimate medical claim because the records show you've reached your
- benefits limit. • The IRS notifies you that more than one tax return was filed in your name, or you have income from an
- employer you don't work for. • You get notice that your information was compromised by a data breach.
- If you think you've been a victim of identity

theft, visit IdentityTheft.gov for immediate steps to take.

NIH Information Security Program Office of the Chief Information Officer EMAIL

Mascot
Visually appealing
Quick read
Segmented
Easy reference




### VIDEO













# POSTER

- Tabloid size (11x17)
- Cardstock
- Enduring content

### Protect Yourself from Online Identity Theft

Online

- Use strong passwords to protect all devices/accounts.
- Monitor your bank/credit card statements and credit report.
- Use credit cards to pay online.
- Use secure networks that encrypt your information.
- Don't over share your personal life online.
- Question all requests for personal information to avoid phishing scams.
- Don't give out your Social Security Number unless absolutely necessary.



### What to Do If Your Identity Is Stolen

### **IMMEDIATE STEPS**

- Place an initial fraud alert with the 3 nationwide credit reporting companies.
- Order your credit reports.
- Report it to the local police and file a complaint with the FTC.

### NEXT STEPS

- Review your credit reports.
- Dispute errors with credit reporting companies.
- Report errors to affected businesses.
- Get copies of documents the identity thief used.
- Resolve all issues with affected accounts/institutions.

### Has Your Identity Been Stolen?

10101010110111110101010111011010

- You see bank withdrawals you didn't make or unfamiliar accounts/charges on your credit report.
- You are missing bills or other mail.
- Merchants refuse your checks.

**IDENTITY** Theft

- Debt collectors call about debts that aren't yours.
- Medical providers bill for services you didn't use.
- Your health plan records show false claims.
- The IRS notifies you that another tax return was filed in your name.

### To learn more, visit https://www.ldentityTheft.g

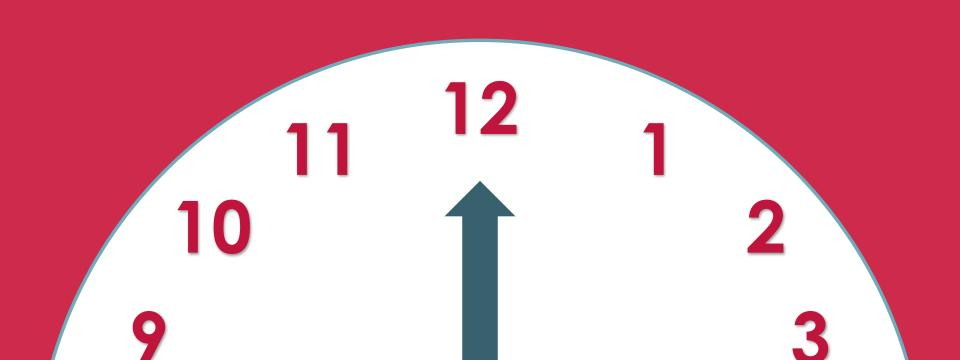
## HOW DO WE Free & subscription software Multi levenceviews

• Section 508 Compliant

# WHO ARE THEY FOR? • Targeted to NIH users

- Videos publicly available
- Willing to share

### WHEN DO WE SEND THEM? Every other month



## DIVE IN

"Protecting Yourself From Identity Theft Online" Security Byte



## RELAX, AND ENJOY THE

https://youtu.be/UQCzTkzlypU



## IMPLEMENTATION CHALLENGES

- Differing email requirements
- Lots of emails daily
- Dependent on individual ISSOs
- Numerous communications schedules
- Inbox "Rules"

## ARE WE ON TARGET?

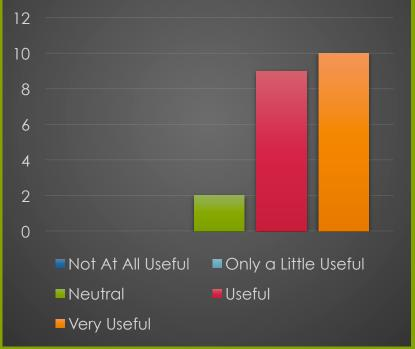






## ISSO'S EXPERIENCE

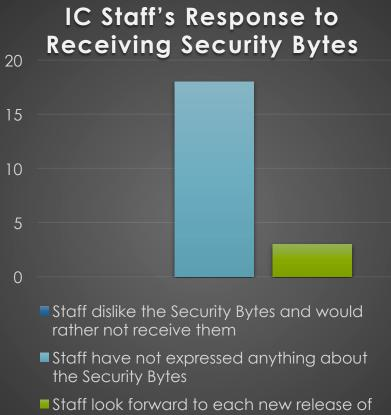
How Useful Are the Security Bytes to You As the ISSO?



What is Your Senior Management's Opinion of the Security Bytes?

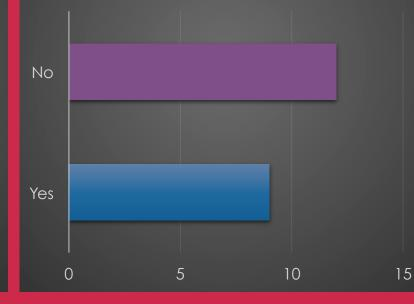


## ISSO'S (PERIENCE



the Security Bytes

Have You Noted Any **Improved Behavior** Changes Related to the **Security Bytes** educational messages?

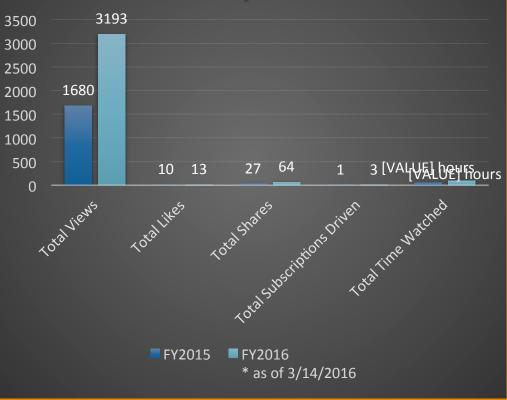


### METRICS ON VIDEOS

"Keep up the good work. Especially, the embedded videos."

"We find the videos very helpful and we believe they help our users to better understand the subject."

### Total Security Bytes Video Statistics by Fiscal Year



### LESSONS LEARNED • Review Process

- More ISSO Buy-In
- Continually Refining
- Get Senior
   Management
   Support
- Marketing is Key!

### HOW CAN YOU DO IT TOO?

## IDEAS FOR TOOLS/ RESOURCES



### WAYS TO CUSTOMIZE OUR APPROACH TO YOUR ORGANIZATION

### AWARENESS GALLERY

- Houses previous releases of Security Bytes
- Dedicated topic pages
- Other resources



### THANK YOU

NIH Information Security Program Phone: 301-881-9726 Email: <u>NIHInfoSec@nih.gov</u> Visit us at: <u>https://ocio.nih.gov/</u>